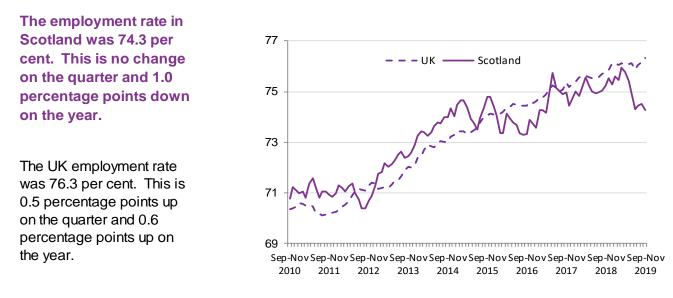


This note summarises employment, unemployment and economic Inactivity sourced from the Labour Force Survey for Scotland and the UK. These are classed as National Statistics.

This release follows the ONS monthly release of Regional Labour market Statistics in the UK

This month data are presented for the 3 months to November 2019, compared with the quarter before (June to August 2019) and compared with a year before (September to November 2018). Please note percentage point changes are based on unrounded data.



Employment rate (16-64 years) (%)

Source: Labour Force Survey, ONS, Seasonally adjusted



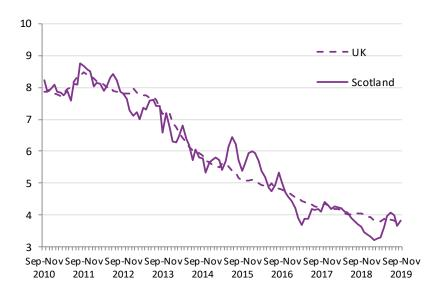
Scotland's Labour Market

Key findings

Labour Force Survey September-November 2019

The unemployment rate in Scotland was 3.8 per cent. This is 0.3 percentage points down on the quarter and 0.2 percentage points up on the year.

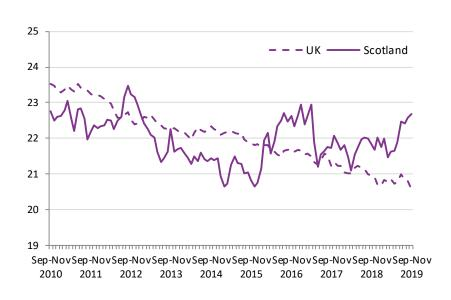
The UK unemployment rate was 3.8 per cent. This is no change on the quarter and 0.2 percentage points down on the year.



Unemployment rate (16 years and above) (%)

Source: Labour Force Survey, ONS, Seasonally adjusted

Inactivity rate (16-64 years) (%)



Source: Labour Force Survey, ONS, Seasonally adjusted

The inactivity rate in Scotland was 22.7 per cent. This is 0.2 percentage points up on the quarter and 0.8 percentage points up on the year.

The UK inactivity rate was 20.6 per cent. This is 0.4 percentage points down on the quarter and 0.4 percentage points down on the year.



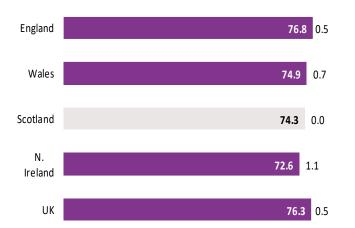
Scotland's Labour Market

Key findings

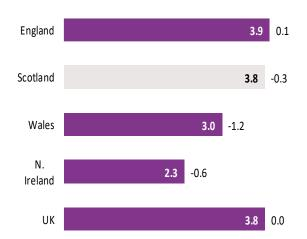
*percentage point

Labour Force Survey September-November 2019

Employment rate (%) | Change on quarter*



Unemployment rate (%) | Change on quarter*



Labour market statistics, Scotland and UK for Sep to Nov 2019

		Percentage point		Level (000's)		
	Rate (%)	Change on quarter Jun-Aug 2019	Change on year Sep-Nov 2018	Level ('000)	Change on quarter Jun-Aug 2019	Change on year Sep-Nov 2018
Employment	t ¹					
Scotland	74.3	0.0	-1.0	2,654	18	-17
UK	76.3	0.5	0.6	32,901	208	359
Unemploym	ent ²					
Scotland	3.8	-0.3	0.2	105	-7	4
UK	3.8	0.0	-0.2	1,306	-7	-64
Inactivity ³						
Scotland	22.7	0.2	0.8	781	8	28
UK	20.6	-0.4	-0.4	8,506	-171	-145

Labour market statistics for women Scotland and UK, Sep to Nov 2019

		Percenta	ge point	Level (000's)		
	Rate (%)	Change on quarter	Change on year	Level ('000)	Change on quarter	Change on year
		Jun-Aug 2019	Sep-Nov 2018		Jun-Aug 2019	Sep-Nov 2018
Employment	t ¹					
Scotland	70.6	-0.5	-0.9	1,283	0	-7
UK	72.3	0.7	1.1	15,584	148	317
Unemploym	ent ²					
Scotland	3.7	0.1	0.7	49	1	9
UK	3.6	-0.1	-0.4	577	-9	-54
Inactivity ³						
Scotland	26.6	0.4	0.4	469	8	6
UK	24.9	-0.6	-0.8	5,180	-131	-157

Source: Labour Force Survey, Seasonally adjusted

Note: Levels: 1,2: All persons aged 16+; 3.: All persons aged 16-64. Rates: denominator: 1,3: all persons 16-64 years; 2. economically active 16+.



Labour Force Survey September-November 2019

		Percenta	ge point	Level (000's)		
R	ate (%)	Change on quarter	Change on year	Level ('000)	Change on quarter	Change on year
		Jun-Aug 2019	Sep-Nov 2018		Jun-Aug 2019	Sep-Nov 2018
Employment ¹ Scotland	78.1	0.5	-1.1	1,371	18	-10
UK	80.4	0.2	0.1	17,317	60	42
Unemploymen	t ²					
Scotland	3.9	-0.6	-0.3	56	-8	-5
UK	4.0	0.0	-0.1	729	2	-10
Inactivity ³						
Scotland	18.6	0.0	1.3	312	0	22
UK	16.2	-0.2	0.0	3,326	-40	12

Labour market statistics for men, Scotland and UK Sep to Nov 2019

Source: Labour Force Survey, Seasonally adjusted

Note: Levels: 1,2: All persons aged 16+; 3.: All persons aged 16-64. Rates: Denominator: 1,3: all persons 16-64 years; 2. economically active 16+.

Source of information

Information presented are sourced from the Labour Force Survey, a survey of households collected and published by the Office for Nationals Statistics. Further information on reliability can be accessed in the ONS publication at <u>link</u>

ONS note Regional estimates for the unemployment rate are quite volatile, which needs to be allowed for when considering the pattern of change over time. Sampling variability information is published at <u>link</u>:

Where can labour market data for Scotland be accessed

Labour Force information for Scotland is also published on nomisweb

Where can youth labour market data (16-24 years) for Scotland be accessed

Latest Labour market information for young people 16-24 years for Scotland, sourced from the Annual Population Survey (October 2018 to September 2019), is published in a <u>quarterly release</u>.

Date of release 21st January 2020



Scotland's Labour Market

Labour Force Survey September-November 2019

Correspondence and enquiries

For enquiries about this publication please contact: Labour Market Statistics, Office of the Chief Economic Advisor, Telephone: 0300 244 6773, e-mail: LMStats@scotland.gsi.gov.uk

For general enquiries about Scottish Government statistics please contact: Office of the Chief Statistician, Telephone: 0131 244 0442, e-mail: <u>statistics.enquiries@scotland.gsi.gov.uk</u>

Complaints and suggestions

If you are not satisfied with our service or have any comments or suggestions, please write to the Chief Statistician, 3WR, St Andrews House, Edinburgh, EH1 3DG, Telephone: (0131) 244 0302, e-mail <u>statistics.enquiries@scotland.gsi.gov.uk</u>.

If you would like to be consulted about statistical collections or receive notification of publications, please register your interest at <u>www.gov.scot/scotstat</u> Details of forthcoming publications can be found at <u>www.gov.scot/statistics</u>

Next Update: 18 February 2020 Contact: <u>Imstats@gov.scot</u>; Telephone: 0131 244 6773

