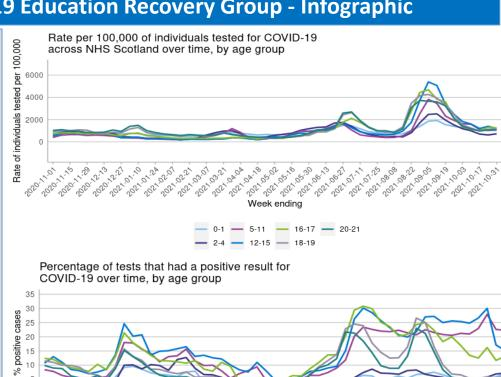
Covid-19 Education Recovery Group - Infographic

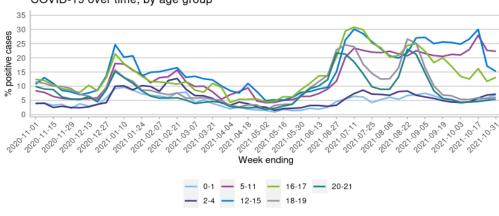
In the week ending 31st October 2021:

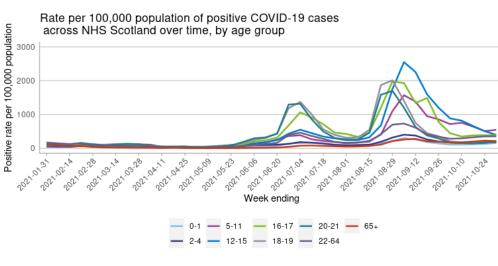
- The rate of testing was 976.0 per 100,000 children and young people aged 2-17 years.
- The percentage of tests that were positive was 16.4% in those aged 2-17 years; a decrease from 16.7% last week.
- The identified COVID-19 positive cases reflected a rate of 196.2 cases per 100,000 2-4 year olds, 546.5 cases per 100,000 5-11 year olds, 396.4 per 100,000 12-15 year olds and 389.5 cases per 100,000 16-17 year olds. The rate of cases per 100,000 of the general population was 320.0.

On 2nd November:

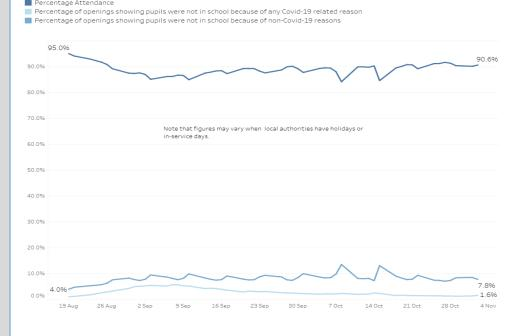
- Attendance in local authority schools was 90.6%, whilst the percentages of openings recorded as pupils not in school (non Covid-19 reasons) was 7.8%, and for not in school (Covid-19 related reasons) was 1.6%.
- 11,602 pupils were not in school either all or part of the day because of Covid-19 related reasons. Of these, 2,585 were not in school because of a Covid-19 related sickness.







School Attendance and Absence over time



Covid-19 Education Recovery Group - Infographic

- 2,134 staff were absent due to Covid-19 related reasons, of which, 1,215 were teaching staff and 919 were other schoolbased staff.
- 54,664 children were attending a childcare setting and 867 had a Covid-19 related absence. Note that not all open settings completed the survey and that these figures are an underestimate of the actual number of open settings and children attending.
- This week, 577 (2.7%)
 childcare staff were absent
 due to Covid-19 related
 reasons [based on a 52%
 response rate].

