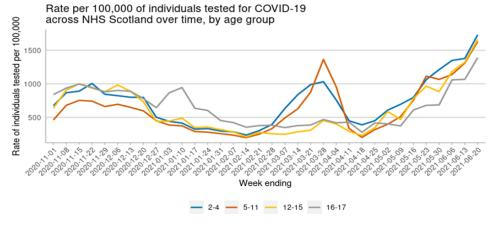
## **Covid-19 Education Recovery Group - Infographic**

# In the week ending 20<sup>th</sup> June 2021:

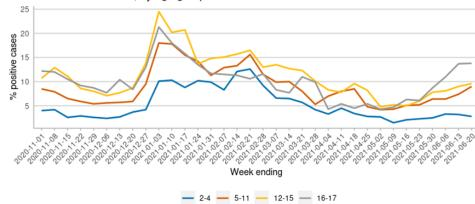
- The rate of testing was 1,627.3 per 100,000 children and young people aged 2-17 years.
- The percentage of tests that were positive was 8.1% in those aged 2-17 years; an increase from 7.4% last week.
- The identified COVID-19 positive cases reflected a rate of 101.1 cases per 100,000 2-4 year olds, 253.3 cases per 100,000 5-11 year olds, 246.9 per 100,000 12-15 year olds and 322.0 cases per 100,000 16-17 year olds. The rate of cases per 100,000 of the general population was 156.8.

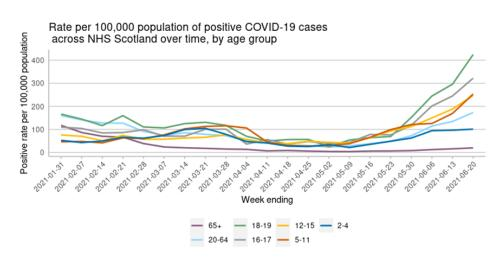
#### On 8th June:

- Attendance in local authority schools was 84.2%, whilst the percentages of openings recorded as pupils not in school (non Covid-19 reasons) was 12.6%, and for not in school (Covid-19 related reasons) was 4.8%.
- 32,625 pupils were not in school either all or part of the day because of Covid-19 related reasons.

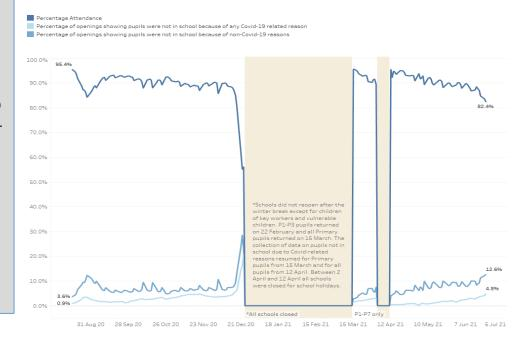


Percentage of tests that had a positive result for COVID-19 over time, by age group





### **School Attendance and Absence over time**



## **Covid-19 Education Recovery Group - Infographic**

- 1,983 staff were absent due to Covid-19 related reasons, of which, 1,170 were teaching staff and 813 were other schoolbased staff.
- Note that childcare data has moved to a fortnightly collection - the next update will be provided week beginning June 28.

