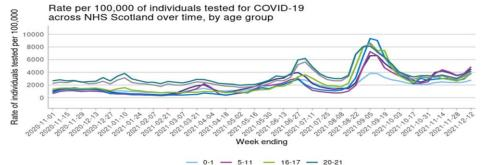
Covid-19 Education Recovery Group - Infographic

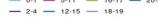
In the week ending 10th December 2021:

- The rate of testing was 4,009.4 per 100,000 children and young people aged 2-17 years.
- The percentage of tests that were positive was 18.2% in those aged 2-17 years; a decrease from 19.2% last week.
- The identified COVID-19 positive cases reflected a rate of 309.6 cases per 100,000 2-4 year olds, 1075.3 cases per 100,000 5-11 year olds, 773.1 per 100,000 12-15 year olds and 649.2 cases per 100,000 16-17 year olds. The rate of cases per 100,000 of the general population was 462.5.

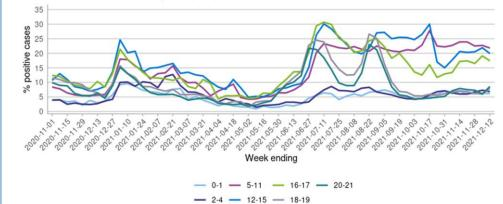
On 14th December :

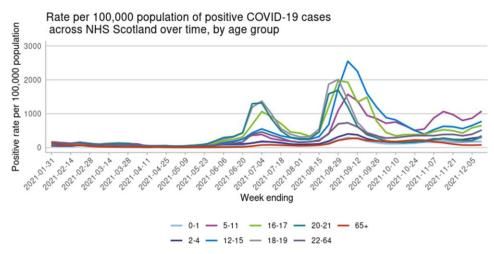
- Attendance in local authority schools was 85.6% whilst the percentages of openings recorded as pupils not in school (non Covid-19 reasons) was 10.0%, and for not in school (Covid-19 related reasons) was 4.4%.
- 31,303 pupils were not in school either all or part of the day because of Covid-19 related reasons. Of these, 5,132 were not in school because of a Covid-19 related sickness.



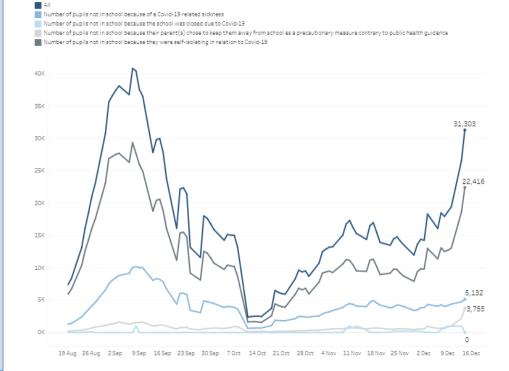


Percentage of tests that had a positive result for COVID-19 over time, by age group





School Attendance and Absence over time



Covid-19 Education Recovery Group - Infographic

- 3291 staff were absent due to Covid-19 related reasons, of which, 2,048 were teaching staff and 1,243 were other schoolbased staff.
- 51,150 children were attending a childcare setting and 2109 had a Covid-19 related absence. Note that not all open settings completed the survey and that these figures are an underestimate of the actual number of open settings and children attending.
- This week, 1,057 (4.9%)
 childcare staff were absent
 due to Covid-19 related
 reasons [based on a 53%
 response rate].

Estimated number of local authority school-based staff absent due to Covidrelated reasons, Scotland 3500 For any LAs that were unable to submit their latest information on time, or for other reasons (e.g. due to local holidays/in-service days), then their 3000 previously submitted figures have been carried 2500 forward in order to produce an estimated total number of staff absent for Scotland. 2000 As such, week on week comparisons should be made with some caution as there will be some variation in the number of weeks between a local 1500 authority's latest provided figures and their 1000 previously submitted figures This week no local authority's figures were carried forward. 12/10/202 09/11/2021 16/11/2021 23/11/2021 02/11/20 30/11/202 05/10/20 19/10/20 07/12/20 26/20/2 28/09/2 22100 24100 All Teaching staff who do not have confirmed Covid-19 or who have not displayed any Covid-19 symptoms but are absent because they are

they are self-isolating / shielding / quarantining / looking after someone due to Covid-19 (e.g. their child) → Other school-based staff who are absent with confirmed Covid-19 or with symptoms of Covid-19

All staff absent because they are either self isolating, etc. or have confirmed /symptoms of Covid-19

30000 27993 25000 20000 15405 15000 10000 5363 5000 2389 1217 474 239 179 0 Local authority Private Voluntary Childminder Number of children attended Number of children absent for covid-19 related reason

Number of children attending and absent on 14 December 2021 by type of childcare provider