# Energy Statistics for Scotland Q3 Figures

December 2018

Published: 20th December 2018 Next update: 28th March 2019

Coverage: Scotland Frequency: Quarterly

**Theme:** Business, Industry, Trade

and Energy

**Issued by:** Office of the Chief

**Economic Advisor** 

Statistician: Paul Matthews

Contact: energystatistics@gov.scot

#### Scottish Government Riaghaltas na h-Alba gov.scot

**130%** 

in 2030

in 2017

**PROVISIONAL** 

# New this quarter

- Provisional renewable energy and heat target data for 2017
- Provisional energy consumption and productivity data for 2017
- Final renewable electricity target data for 2017
- Renewable electricity generation for Q3 2018
- Renewable capacity for Q3 2018

This publication is a summary of the key statistics relating to energy in Scotland.

Accompanying this publication, updated statistics are available here:

## Energy statistics database:

https://www2.gov.scot/Topics/ Statistics/Browse/Business/ Energy/Database

#### Interactive energy app:

https://scotland.shinyapps.io/ sg-scottish-energy-statistics/

## **Key Points:**

- Provisional figures indicate that progress towards the renewable energy target is 20.0% in 2017, up from 16.0% in 2016
- According to final figures for **2017**, the equivalent of **70.1%** of gross electricity consumption was from renewable sources, a substantial increase on **54.4%** in **2016**.
- In **2017**, the equivalent of **5.9%** of non-electrical heat demand was met from renewable sources. This is up from **4.7%** in **2016** and makes it a record year for renewable heat.
- According to provisional figures for 2017, energy consumption in Scotland has **increased by 1.3%** on 2016 (an increase of **1,915 GWh**). Much of this is due to a rise in gas consumption in 2017.
- Renewable electricity generation in Scotland was **5,014 GWh** in Q3 2018. In 2018 to date, renewable electricity is slightly higher than at the same point in 2017. (**17,735 GWh** in 2018 compared to **17,401 GWh**).
- At the end of Q3 2018, there was 10,475 MW of installed renewables electricity capacity in Scotland, an increase of 5.9% (585 MW) over the year from Q3 2017.

Energy Targets:	Latest	Target
Overall Renewable Energy Target Total Scottish energy consumption from renewables	20.0% in 2017 PROVISIONAL	<b>50%</b> by 2030
Renewable Electricity Target Gross electricity consumption from renewables	<b>70.1%</b> in 2017 <b>FINAL</b>	<b>100%</b> by 2020
Renewable Heat Target Non-electrical heat demand from renewables	<b>5.9%</b> in 2017 <b>PROVISIONAL</b>	<b>11%</b> by 2020
<b>Energy Consumption Target</b> Reduction in total energy consumption from 2005-07	<b>↓ 13.9%</b> in 2017 <b>PROVISIONAL</b>	<b>↓ 12%</b> by 2020
Energy Productivity Target	10.3%	<b>†</b> 200/ <sub>2</sub>

% change in gross value added achieved from the

input of one gigawatt hour of energy from 2015.

Energy Targets December 2018

In 2017, **20.0%** of total Scottish energy consumption came from renewable sources, 4.0 percentage points higher than 2016.

Much of this increase is due to wind being used to produce renewable electricity; in 2017 there was a 1.1 GW increase in wind capacity on 2016, which contributed to a 4,600 GWh increase in electricity generation via wind.

Scotland has a target to deliver the equivalent of 50% of total energy consumption from renewable sources by 2030.

In 2017, Energy Productivity was **0.3%** higher than the 2015 baseline.

Scotland has a target to increase energy productivity by 30% compared to the 2015 baseline, by 2030.

Energy productivity is the Gross Value Added (GVA) from the input of one gigawatt hour.

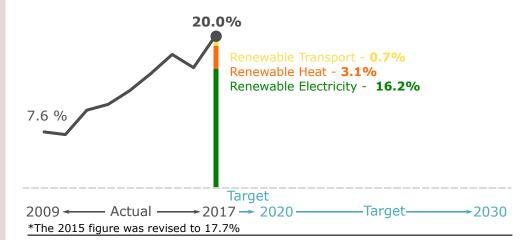
Higher energy productivity means "squeezing" more out of every unit of energy consumed.

# **Overall Renewable Energy Target PROVISIONAL** 2009-2017

**112.4 percentage points** from 2009 to 2017 **14.0 percentage points** from 2016 to 2017







# **Energy Productivity Target**

**PROVISIONAL** 

2015 - 2017

**10.3%** from 2015 to 2017

**⇔0.0 percentage points** from 2016 to 2017





Actual 2015 - 2017

Target — 2030

Energy Targets December 2018

In 2017, **70.1%** of gross electricity consumption came from renewable sources, up 15.7 percentage points from 2016.

Scotland has a target to deliver the equivalent of 100% of gross electricity consumption from renewables by 2020.

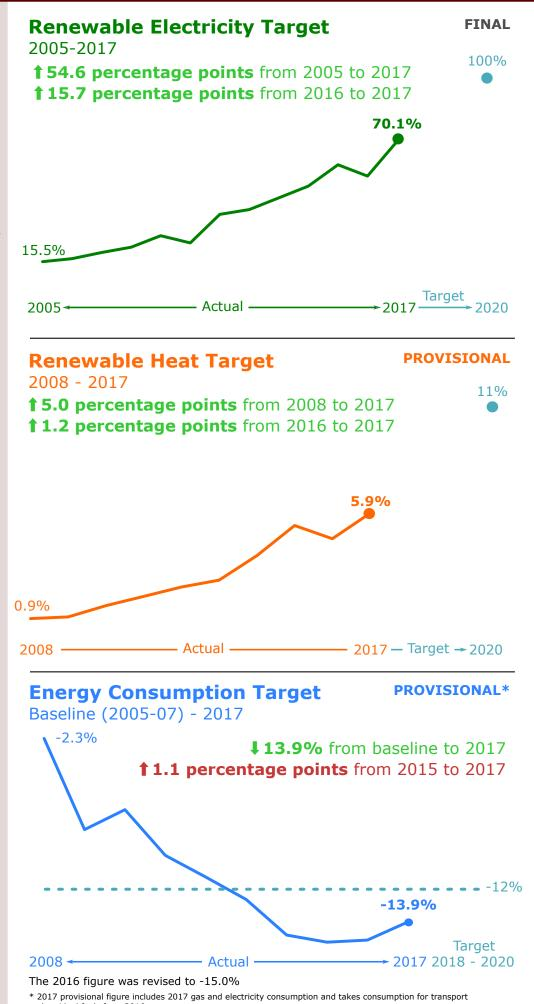
In 2017, **5.9%** of heat demand in Scotland was generated from renewable sources

Scotland has a target to deliver the equivalent of 11% of heat demand from renewable sources by 2020.

In 2017, total final energy consumption was 13.9% lower than the 2005-07 baseline.

Scotland has a **2020** target to reduce total final energy consumption by **12%** from baseline 2005-07.

Energy consumption in Scotland has increased by 1.3% on 2016 (an increase of 1,915 GWh). Much of this is due to a rise in gas consumption in 2017.



and residual fuels from 2016.

Latest Data December 2018

Electricity and gas consumption in Scotland have both risen this year.

**17.7 GWh** of renewable electricity has been generated by September 2018, just up on this point last year.

In September 2018, **10.5 GW** of renewable electricity was operational in Scotland.

There is an additional **12 GW** of capacity of all renewables either under construction, awaiting construction or in planning.

Almost **90%** of Scottish electricity generation is **low carbon**, with more than half from renewables.

## **Energy Consumption (GWh)**

(Change from 2016 to 2017)

lectricity



Non-Domestic

**Total** 24,148

10,011 14,136 (-97 GWh) (+ 654 GWh)

(+ 557 GWh)

5

28,349 (+890 GWh) 19,784 (+885 GWh) 48,133 (+ *1775 GWh*)

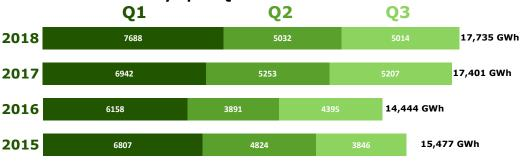
#### **Renewable Electricity Generation**



In **Q3 2018**, the amount of **renewable electricity** generated in Scotland was **5,014 GWh**.

This would power the equivalent of almost **1.4 million Scottish domestic properties** for a year.

#### Renewable Electricity up to Q3



# Renewable Capacity in Scotland (GW) September 2018

ALL PROJECTS **22.5 GW** 

3.4 GW

In Planning

Awaiting Contstruction **7.3 GW** 

Under Construction
1.3 GW

Operational **10.5 GW** 

#### **Electricity Generation Fuel Mix**

Low Carbon Fossil Fuels 89.5% : 10.5%

2018 Q3





Gas 8.9%

Pumped Hydro 1.2%

2000 Q4